# 

27201

KOOMLION

Comply with CE/ANSI/CSA Standard



#### **Standard Features**

Horn
Proportional control
All motion alarm
Flashing beacon
Self-closing entry gate
Emergency descent system
Emergency stop button
Auto-leveling system
On-board diagnostic system
Tilt protection system
Oscillating axle
Load sensing system
4.3' Led display
Swing-out engine tray

## **Accessories & Options**

ZOOMLION

- Platform work light
- Anti-collision device
- AC power to platform

## HIGHLIGHTS

- ▶ Better work envelop performance, 10% larger than comcpetitor
- Industry leading telematic control interface with self-diagnostic monitoring capability
- Smooth & stable boom extension control as low as 15mm/s (0.034mph)
- ▶ Dual lift capacity of 300kg(660-lb) unrestricted and 454kg (1,000-lb) restricted

**ACCESS WITH ZOOMLION GRE** 

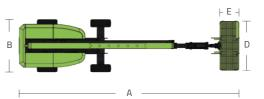
Phone: 0086(731)-88353680 0086(731)-88250971/ E-mail: awm@zoomlion.com Add: ZOOMLION Wangcheng Industrial Park, Tengfei Road 997, Changsha, Hunan, China Web: www.en.zoomlion.com

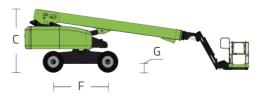
### ZOOMLION

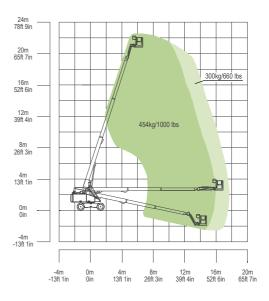
## MAIN SPECS OF TELESCOPIC BOOM LIFT

## Comply with CE/ANSI/CSA Standard

Model	ZT20J		
	Imperial	Metric	
Size			
Work Height	74ft 7in	22.75m	
Platform Height	68ft 1in	20.75m	
Horizontal Outreach	57ft 1in	17.4m	
A - Stowed Length	34ft	10.36m	
B – Stowed Width	8ft 2in	2.49m	
C - Stowed Height	9ft 1in	2.78m	
D - Platform Length	8ft	2.44m	
E - Platform Width	3ft	0.91m	
F - Wheelbase	8ft 3in	2.52m	
Tread	8ft 2in	2.49m	
G - Ground Clearance	1ft 5in	0.42m	
Performance			
Platform Capacity (Unrestricted/Restricted)	660/1000lb	300/454kg	
Drive Speed (Stowed)	3.73mph	6.0km/h	
Gradeability	45% (24°)	45% (24°)	
Turning Radius (Inside)	7ft 10in	2.4m	
Turning Radius (Outside)	17ft 9in	5.4m	
Turntable Swing	360° continuous		
Platform Rotation	±90°		
Tail Swing	4ft 9in	1.45m	
Jib (Range of Articulation)	135°(-60°~75°)		
Max. Wind Speed	28mph	12.5m/s	
Power			
Engine	Kubota V2403 (GB ║) 36kW/2600rpm Kubota V2403 (EU Ⅳ) 36kW/2600rpm		
Fuel Tank Capacity	39.6 (us gal)	150L	
Control Voltage	12V DC		
Hydraulic Tank Capacity	39.6 (us gal)	150L	
Drive Mode	4WD		
Steering Mode	Front-wheel		
Tire			
Туре	355/55 D625 Foam-filled Tires 36×14-20 Solid Tires		
Weight			
Gross	26411lb	11980kg	







Range of Motion ZT20J

ZOOMLION ACCESS reserves the right to make specification and/or equipment changes without prior notification. Product specifications are updated to January, 2023.